Kagiso Islamic Equity Fund

as at 30 November 2014



Performance and risk statistics¹

Fund	Benchmark	Outperformance
9.4%	13.6%	-4.2%
12.2%	17.1%	-4.9%
13.0%	15.0%	-2.0%
15.4%	17.3%	-1.9%
	9.4% 12.2% 13.0%	9.4% 13.6% 12.2% 17.1% 13.0% 15.0%

Fund category Fund objective Abdulazeez Davids

South African - Equity - General

A Sharia-compliant fund that aims to provide steady capital growth and a total portfolio return that is better than the

average general equity fund.

Risk profile Medium - High

Suitable for

Portfolio Manager

Muslim investors Shariaseeking a compliant portfolio of South African equities, who are in their wealth accumulation phase. Investors would be able to withstand short-term market fluctuations in pursuit of maximum capital growth over the long term.

Benchmark

South African - Equity - General funds

mean

Launch date

13 July 2009

Fund size

R815.0 million

NAV

207.57 cents

Distribution dates

30 June, 31 December

Last distribution

30 June 2014: 0.93 cpu

Minimum investment

Lump sum: R5 000; Debit order: R500

Fees (excl. VAT)

Initial fee: 0.00% Financial adviser fee: max 3.00% Ongoing advice fee: max 1.00% pa

Management fee: 1.25% pa wef 1 October 2014

TER²

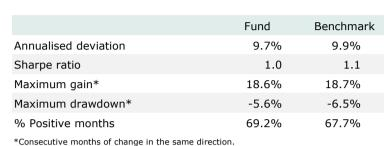
1.18%

Sharia advisory and supervisory board members:

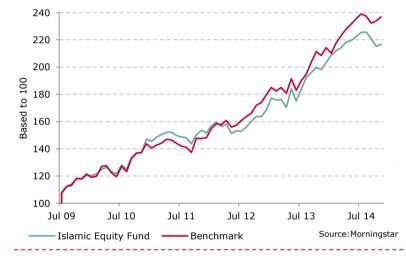
Sheigh Mohammed Tauha Karaan

Mufti Zubair Bayat Mufti Ahmed Suliman

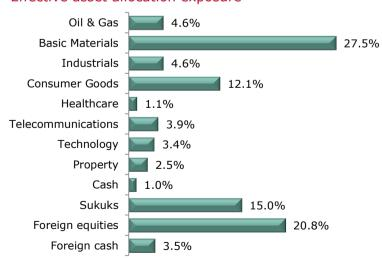
Unconventional thinking



Cumulative performance since inception



Effective asset allocation exposure



Top 10 holdings

3		
	% of fund	
Tongaat Hulett	5.3	
Anglo American	4.8	
Sasol	4.6	
MTN	3.9	
Anglo Platinum	3.3	
Mondi	3.3	
Palladium ETFs	3.2	
Clover	3.2	
AECI	2.9	
African Rainbow Minerals	2.6	
Total	37.1	

The Kagiso unit trust fund range is offered by Kagiso Collective Investments Limited (Kagiso), registration number 2010/009289/06, a voting member of the Association for Savings and Investment SA (ASISA). Kagiso is a subsidiary of Kagiso Asset Management (Pty) Limited [a licensed financial services provider (FSP No. 784)], the investment manager of the unit trust funds.

Unit trusts are generally medium to long-term investments. The value of units will fluctuate and past performance should not be used as a guide for future performance. Unit trusts are traded at ruling prices and can engage in scrip lending and borrowing. Exchange rate movements, where applicable, may affect the value of underlying investments. Different classes of units may apply and are subject to different fees and charges. A schedule of the maximum fees, charges and commissions is available upon request. Commission and incentives may be paid, and if so, would be included in the overall costs. All funds are valued and priced at 15:00 each

business day and at 17:00 on the last business day of the month. Forward pricing is used. The deadline for receiving instructions is 14:00 each business day in order to ensure same day value 1 Performance is quoted from Morningstar as at month-end for a lump sum investment using Class A Net Asset Value (NAV) prices with income distributions reinvested. NAV refers to the value of the fund's assets less the value of its liabilities, divided by the number of units in issue. Performance figures are quoted after the deduction of all costs incurred within the fund. All performances are annualised

² The Total Expense Ratio (TER) is calculated as a percentage of the average NAV of the portfolio incurred as charges, levies and fees in the management of the portfolio for a rolling 12-month period to end September 2014. A higher TER ratio does not necessarily imply a poor return nor does a low TER imply a good return. The current disclosed TER cannot be regarded as an indication of future TERs.